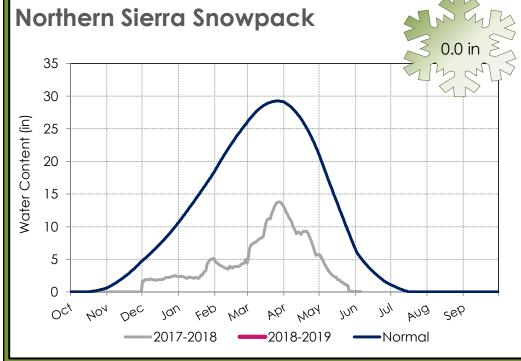
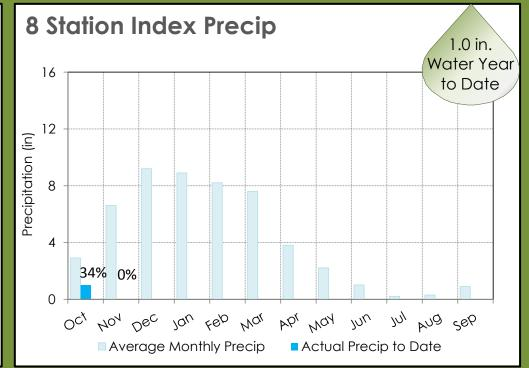
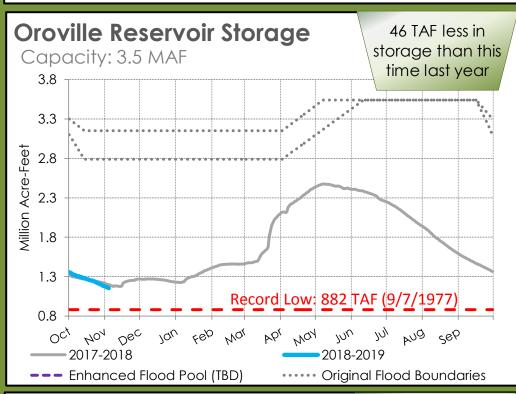


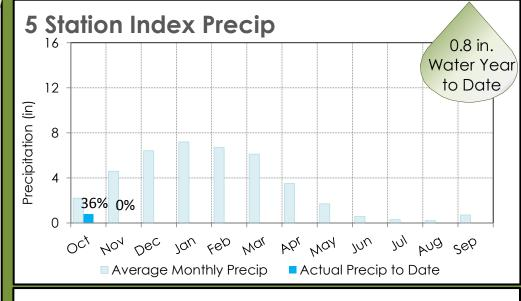
As of: 11/04/2018

State Water Project Resources









Other SWP Contract Supplies for 2018 (AF)

14,000

27,500

297,000

San Luis Reservoir Storage 46 TAF more in SWP storage than Capacity: 2.04 MAF this time last year otal Capacity 2.04 MAF 1.8 1.5 Total storage 2017-2018

SWP storage 2017-2018

SWP Capacity 1.06 MAF

⁶ 1.2

<u>o</u> 0.9

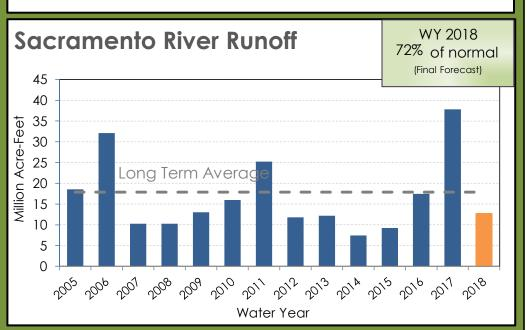
0.6

0.3



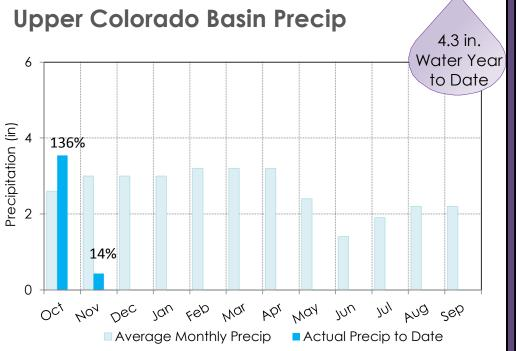
Transfer/Exchanges

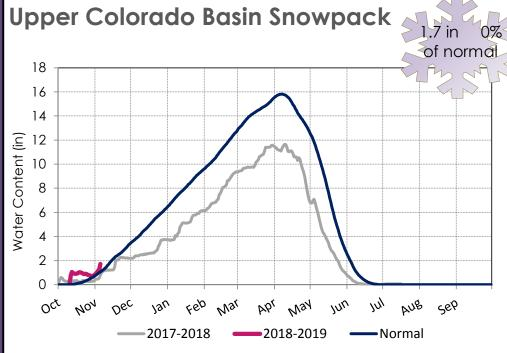
Article 14b



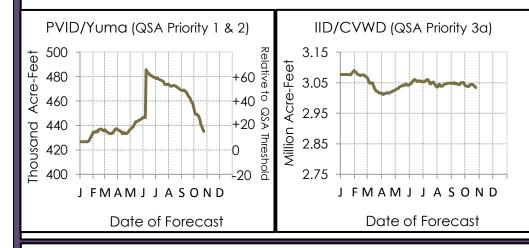
Colorado River Resources

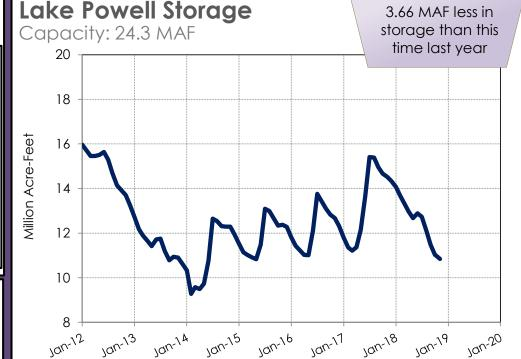
As of: 11/04/2018





2018 Colorado River Ag Use





Lake Mead Shortage/Surplus Outlook

	2019	2020	2021	2022	2023
Shortage	0%	57%	68%	70%	65%
Surplus	0%	0%	3%	5%	7%

Likelihood based on results from the August 2018 CRSS model run.

